
## CLASS-II

# **SYLLABUS** 2022-23



## MONTFORT SCHOOL Class 2 Syllabus 2022 – 23

					<mark>ENGLISH SYL</mark>	LABUS CLASS 2
					SEME	STER 1
					UN	NT 1
						poks (1997)
						Part 1 & 2)
						mar Connect and More
S.N	DURATION	СНА	NO. OF	SYLLABUS	PEDAGOGY	ART INTEGRATED/ OTHER ACTIVITIES
0	DOMINION	PTER	TEACH	COVERED	(LEARNER	
U		/	ING		CENTERD)	
		TOPI	PERIOD			
		C	S			
1.	Apr 1 - 15		10	<b>Book-Flowers</b>	Story Telling	1.Book- Flowers
				L 1- Mary and the	Method	Complete the picture – Page -12
				Mouse	Loud Reading	6 Practice and More – Pg-
				Book-The	Louu Reauling	o I factice and Wore - I g-
				Grammar Connect	Individual Reading	Practice and More – Pg-17 Question B
				L 21-		
				<b>Compound Words</b>		
2.	Apr 16 - 30		12	Book- Flowers	Play way Method	1.Kite Making
				L 2 - <mark>The Fly</mark>	Diamaton	2 Animal cound come
					Discussion based	<ul> <li>2. Animal sound game.</li> <li>Categorize the animals which can fly and cannot fly – 1</li> </ul>
					Daseu	Categorize the annuals which can by and cannot by -
3.	May 1-15		11	Book-The	Drill and Practice	Noun – Hunt in the kitchen
5.	wiay 1-15		11	Grammar Connect		Nouli – Hunt in the Kitchen
				L 1- Naming	WICHIOU	Practice and More – Pg-7 and 8
				Words		Tractice and More -1 g-7 and 0
				L 2. Comment		
				L2:Common Names and Special		
				Names		
			10			
4.	May 16- 28		12	Book-Flowers	<b>Recitation Method</b>	Tearing and Pasting Activity.
				Poem- A House		A House

– page 24		
- page 24		

10.	Sep 24- 30	5	Book- Flowers	Storytelling method	Christmas carol singing
	1 <sup>ST</sup> TERM EX	XAMINATION	N 12 <sup>TH</sup> - 23 <sup>RD</sup> Sep		
9.	Sep 1- 15	6	<b>Book- Flowers</b> Poem- The Little Plant HALF YEARLY REVISION	Recitation Method Practice Worksheets	Draw, colour and label different parts of a plant.
8.	Aug 16- 31	12	Book: The Grammar Connect L 10- Doing words	Use Of Multimedia	Simon says game. Practice and More –Pg-10-11
7.	Aug 1- 15	9	Book- Flowers L 4- Helping and sharing	Play way Method	Draw two baskets. Read the names of the vegetables that grow and above the ground and write the names in the correct box
0.	July 10- 31		L 3- IPromise Book: The Grammar Connect L 11- Is/Am/Are	Multimedia	
5 6.	UNIT-2 July 1- 15 July 16- 31	5	Book: The Grammar Connect L 19- Punctuation Book -Flowers	Demonstration Method Multimedia Storytelling method	Punctuate the given paragraph.         Colour the special names.         Practice and More –Pg-21 Question A         Write a letter to God.
		IODIC TEST 1 •9 <sup>th</sup> JULY			
			<mark>Book-The</mark> <mark>Grammar Connect</mark> L 3– One and More Than One	Practice Worksheet	


L 1-

vegetables that grow below the ground						
vegetables that	t grow below the ground					
vegetables tha	t grow below the ground of boxes Pg 44					
vegetables tha s in the correc	t grow below the ground ct boxes. Pg 44.					
egetables that s in the correct	t grow below the ground ct boxes. Pg 44.					
vegetables tha s in the correc	t grow below the ground ct boxes. Pg 44.					
vegetables tha s in the correc	t grow below the ground ct boxes. Pg 44.					
vegetables tha s in the correc	t grow below the ground ct boxes. Pg 44.					
vegetables tha s in the correc	t grow below the ground ct boxes. Pg 44.					
vegetables tha s in the correc	t grow below the ground ct boxes. Pg 44.					
vegetables tha s in the correc	t grow below the ground ct boxes. Pg 44.					
vegetables tha s in the correc	t grow below the ground ct boxes. Pg 44.					
vegetables tha s in the correc	t grow below the ground ct boxes. Pg 44.					
vegetables tha s in the correc	t grow below the ground ct boxes. Pg 44.					
vegetables tha s in the correc	t grow below the ground ct boxes. Pg 44.					
vegetables tha s in the correc	t grow below the ground ct boxes. Pg 44.					
s in the corre	t grow below the ground ct boxes. Pg 44.					
s in the corre	t grow below the ground ct boxes. Pg 44.					
s in the corre	t grow below the ground ct boxes. Pg 44.					
s in the corre	t grow below the ground ct boxes. Pg 44.					
s in the corre	t grow below the ground ct boxes. Pg 44.					
s in the corre	t grow below the ground ct boxes. Pg 44.					
s in the corre	t grow below the ground ct boxes. Pg 44.					
s in the corre	t grow below the ground ct boxes. Pg 44.					
s in the corre	t grow below the ground ct boxes. Pg 44.					
s in the corre	t grow below the ground ct boxes. Pg 44.					
vegetables tha s in the correc	t grow below the ground ct boxes. Pg 44.					
s in the corre	t grow below the ground ct boxes. Pg 44.					
s in the corre	t grow below the ground ct boxes. Pg 44.					
s in the corre	t grow below the ground ct boxes. Pg 44.					
s in the corre	t grow below the ground ct boxes. Pg 44.					
s in the corre	t grow below the ground ct boxes. Pg 44.					
s in the corre	t grow below the ground ct boxes. Pg 44.					
s in the corre	t grow below the ground ct boxes. Pg 44.					
s in the corre	t grow below the ground ct boxes. Pg 44.					
s in the corre	t grow below the ground ct boxes. Pg 44.					
s in the corre	t grow below the ground ct boxes. Pg 44.					

			Christmas song	Use of Multimedia	Finger puppet Practice and More –Pg-12
			<mark>Grammar Connect</mark> Lesson 7- A/An/The		
11.	Oct 1- 15	9	Book: The Grammar Connect L 8- Adjectives	Playway method	Mask making- cat Write or tell four adjectives from the given paragraph Practice and More –Pg-22
12.	Oct 16-31	10	Book- Flowers L 2- The Golden bucket	Storytelling method	Book- Flowers Pg 28(Q. M)- Just a minute
13.	Nov 1- 15	11	Book: The Grammar Connect L 5- Pronouns	Explanatory Method	Worksheet-Underline the pronouns from the given paragraph. Practice and More –Pg-9
14.	Nov 16-30	12	Book- Flowers Poem- The Swing	Recitation method	Enactment Video making
	3 <sup>RD</sup>	PERIODIC 1	TEST 5TH- 10 <sup>TH</sup> DE	C	
15.	Dec 1-15	6	Book: The Grammar Connect Writing Skills- Describing People	Drill and Practice	Stick Puppet Making
16.	Dec 16-31	12	Book : Flowers Lesson 3- Let's Make Friends	Story Telling Method	Q. M pg 38 Draw and colour different birds.
			Book: TheGrammarCon nect Lesson 16- Position of Naming Words		
17.	Jan 1- 15	6	Book: Flowers Lesson4: ILove my Home	Demonstration Method	Make a model of a houses using ice cream sticks. Practice and More –Pg-14
			Opposites		

ıgraph
ven paragraph.
·

18.	Jan 16- 31	11	<b>Book: Flowers</b>	Play way Method	Q. N pg 60
			LESSON 5-		Group discussion
			<b>Pitpat's Journey</b>		
					Create a cloud using cotton balls.
			Book:		
			<mark>TheGrammar</mark>		Practice and More – Pg-17 Question A
			<b>Connect</b>		
			Lesson 20- Short		
			forms		
			Lesson 18- Joining		
			words		
19.	Feb 1-15	11	Book: Flowers	Recitation method	Record a video of the given poem.
			Poem- The		
			Squirrel		
			Picture		
			Composition		
			<b>T</b> T		
	ANNUAL EX	AMINATION I	FROM 20 <sup>TH</sup> FEBRU	UARY	



## **SUBJECT: MATHS BOOK: FLOWERS (Part 1&2)**

S. NO.	DURATION	CHAPTER/TOPIC	NO. OF TEACHING PERIODS	SYLLABUS COVERED	PEDAGOGY	ART INT
	1-15 APRIL	-	9	Lesson-1 Numbers upto 1000	Art Integrated Learning	Page- 65 Colour the leav
				<u>Rapid Fire</u> Lesson- 1 Numbers upto 200		
	16-30 APRIL	-	10	Lesson-1 Numbers upto 1000	Problem Solving	RAPID FIRE PAGE-11 (Nun
				Lesson-2 Addition	Value Based	PAGE- 91 Values
				<u>Rapid Fire</u> Lesson- 5 Numbers upto 999		
				Lesson- 2 Addition		
	1-15 MAY	-	9	Lesson-2 Addition	Problem Solving	RAPID FIRE PAGE-16 (Add
				Lesson-4 Addition of larger numbers		
	16-28 MAY	-	9	Lesson-4 Addition of larger numbers	Art Integrated Learning	Addition Doll (
	1-15 JULY	-	5	REVISION		
				<ul> <li>Numbers upto 1000</li> <li>Addition</li> <li>Addition of larger numbers</li> </ul>	Concept Based	Worksheets
				PERIODIC TEST-I (4-9 JULY)		
	16-31 JULY	-	10	Lesson-3 Subtraction	Play way Activity	PAGE- 96 Less than and r

#### **TEGRATED/ OTHER ACTIVITIES**

aves to show the given number in each set.

imbers upto 200)

ldition)

(Worksheet)

l more than grid game

					(Ex – 3.3, QA)
1-15 AUGUST	-	8	Lesson-3 Subtraction <u>Rapid Fire</u> Lesson- 3 Subtraction	Art Integrated Learning	Colour Code F
16-31 AUGUST	-	10	Lesson-5         Subtraction of larger numbers         Rapid Fire         Lesson- 6         Addition and subtraction of bigger         numbers	Art Integrated Learning	Fun with Tedd
1-15 SEPTEMBER	-	7	Lesson-6 Shapes and Patterns (ACTIVITY) Rapid Fire Lesson- 11 Shapes and patterns REVISION > Subtraction > Subtraction of larger numbers > Addition Word Problems	Project Based Concept Based	Fun with shape
		PEL	RIODIC TEST-II / HALF YEARLY (1	12-23 SEP)	
16-30 SEPTEMBER	-	5	Lesson-1 Multiplication	Application Based	Dodging Tables (Worksheet)
1-15 OCTOBER	-	8	Lesson-1 MultiplicationRapid Fire Lesson- 4Understanding Multiplication Lesson- 7More on Multiplication	Experiential Learning	Page- 93 Values

#### )

Flower (Worksheet)

ldy (Worksheet)

pes (Worksheet)

les-2,3,4,5,10

16-31 OCTOBER	-	9	Lesson-2 Division	Value Based	Page- 110 Values
1-15 NOVEMBER	-	10	Lesson-2 Division	Experiential Learning	Page- 110 Division by Gro
16-30 NOVEMBER	-	11	Lesson-2 Division <u>Rapid Fire</u> Lesson- 8 Learn to divide	Application Based	Multiplication
1-15 DECEMBER	-	6	REVISION <ul> <li>Multiplication</li> <li>Division</li> </ul>	Concept Based	Multiplication
			PERIODIC TEST- III (5-10	DEC)	
16-31 DECEMBER	-	11	Lesson-3 Fractions <u>Rapid Fire</u> Lesson- 9 Fractions	Experiential Learning	PAGE- 116 Understanding Activity)
1-15 JANUARY	-	5	Lesson-4 Time <u>Rapid Fire</u> Lesson- 12 Time	Competency Based	PAGE- 121 Days of the wee
16-31 JANUARY	-	11	Lesson-5 Money <u>Rapid Fire</u> Lesson- 13 Money	Play way Activity	PAGE- 126,127 Making money
1-15 FEBRUARY	-	10	Lesson-6 Measurement <u>Rapid Fire</u> Lesson- 10 Measurement	Art Integrated Learning	PAGE- 136 (Ex Colour the corr measuring leng
			Lesson-7 Data Handling ( <mark>ACTIVITY</mark> )	Problem Solving	PAGE-152,153 Pictograph

#### rouping (Maths Lab Activity)

n and Division Worksheets

n and Division Worksheets

ng Halves and Fourths (Maths Lab


eek

27 (Ex – 5.1, QC) ey using coins of ₹ 5, ₹2 and ₹1

Ex- 6.1, QC) prrect boxes after identifying the unit of ngth of given objects.

	Rapid Fire       Lesson- 14       Data handling				
	REVISION         > Fractions         > Time         > Money         > Measurement         > Multiplication Word         Problems				
ANNUAL EXAMINATION (20 FEB ONWARDS)					

					EVS Books Flowers (Part 1 & 2) Practice and More	
S N O	DURATION	TCHA PER/ TOPI C	NO. OF TEACHING PERIODS	SYLLABUS COVERED	PEDAGOGY/ LEARNER CENTERED	ART INTEGRATED/ OTHER ACTIVIT
1.	APR 1 - 15		10	L 1 – Our Wonderful Body	Storytelling Method Value Based	Video making Stretching exercise Practice and More – Pg 42
2.	APR 16 - 30		10	L 2- Food for Us	Explanatory Method Value Based	Fruit chat activity Pg 137- Puzzle Practice and More Pg -44
3.	MAY 1-15		10	L 3- Clothes for Us	Demonstration Method Multimedia	Pg 142- Q.f         Collect different photos of family member         Practice and More – Pg 43
4.	MAY 16- 28		10	L 4- We Need Shelter	Use of Multimedia	Game- Create a house using blocks Pg 148- Puzzle Q. h Practice and More – Pg 48
	PERIODIC					



	TEST 1 4 <sup>TH</sup> -9 <sup>TH</sup> JULY				
5	JULY 1- 15	5	Project work	Play way Method	-
6.	Y 16- 31	10	Lesson 5- I Love My School	Demonstration method	Field trip Practice and More – Pg 51
7.	AUGUST 1- 15	10	Lesson6- My Neighbourhood	Explanatory Method Multimedia	FIELD TRIP Pg 159- Q. g- Colour the picture of a neighbourhood park Practice and More – Pg 50
8.	AUGUST 16- 31	10	Lesson 7- Festivals are Fun	Storytelling Method	Make a handmade greeting card. Practice and More – Pg 49
9.	SEPTEMBER 1- 15	6	Lesson 8 – Having Fun	Play way Method	Q. f pg 168 Make a pencil holder
	1 <sup>ST</sup> TERM EXAMINATIO N 12 <sup>TH</sup> - 23 <sup>RD</sup> SEPTEMBER				
10	SEPTEMBER24 - 30	5	Lesson 1- Our Earth	Explanatory Method	Globe making Practice and More – Pg 57
11	OCTOBER 1- 15	10	Lesson 1- Our Earth (Continued )Pg 161, 162,163	Discussion Method	Pg 163- Q. f
12	OCTOBER 16- 31	10	Lesson2; Our Environment	Use of Multimedia	Pg 169- Q. f
13	NOVEMBER 1- 15	11	Lesson 3 : Plants are our friends. Pg 170,171, 172	Storytelling Method	FIELD TRIP Q. f Pg 176 Practice and More- Pg 52
14	NOVEMBER 16- 30	12	Lesson 3- Plants are our friends. Pg 173-174	Drill and Practice Method	Q. E Pg 176 Word puzzle
	3 <sup>RD</sup> PERIODIC TEST 5TH- 10 <sup>TH</sup> DECEMBER				
15	DECEMBER 1- 15	6	Lesson 4- Animals are our friends	Play way method	. Q. h Pg 182 Practice and More Pg 53
16	DECEMBER 16- 31	12	Lesson5- Seasons	Storytelling method	Pg 185 Word puzzle

cture of a neighbourhood park
card.


				Practice and More Pg 56			
17 JANUARY 1- . 15	6	Lesson6: Pollution	EXPLANATORY METHOD	Q. h Pg 192 POSTER MAKING			
18         JANUARY 16-           .         31	11	LESSON 7: How we travel	PLAYWAY METHOD	Q. f Pg 197			
				Cut out of your favourite vehicle Practice and More Pg 54			
19 FEBRUARY 1- . 15	11	Lesson 8: Be Safe	USE OF MULTIMEDIA	Making a First Aid box			
				Q. E Pg 202 Make a traffic light. Practice and More –Pg-46			
ANNUAL EXAMINATION FROM 20 <sup>TH</sup> FEBRUARY							

## **COMPUTER SYLLABUS CLASS-II**

S.No ·	e	Chapt er/ Fopic	No of Teaching Periods	Syllabus Covered	Pedagogy (learner- centred)	Art Integrated/ Other Activities	
1.	April		4	1.Computer- Its Types 2. Fun with Tux Paint	Concept Based Interactive and participative learning	<ol> <li>Identify input, process and output in the given examples.</li> <li>Practice Magic and Stickers tools in Tux Paint</li> </ol>	
2.	May		4	1.Computer- Its Types 2. Fun with Tux Paint	Research Based Learning by Observing and Usage	<ol> <li>Encircle the correct pictures for the given computer type.</li> <li>Practice Lines, Shapes and Brush tools in Tux Paint.</li> </ol>	
3.	July		3	<ol> <li>Man versus Computer</li> <li>Introduction to Kletters software</li> </ol>	Visualisation Based Interactive Learning		
4.	August		4	<ul><li>1.Computer- At Various</li><li>Places</li><li>2. Practice of Kletters</li><li>software</li></ul>	Research Based Learning by Observation	1.Paste the pictures of uses of computer at different places.	
5.	September		2	Revision	Enquiry based	An oral/ written revision covering the term syllabus	
6.	October		3	<ol> <li>The Monitor</li> <li>Typing in Text Editor</li> </ol>	Visualisation based	<ol> <li>Identify the different types of monitors in the given pictures.</li> <li>Practice typing short sentences in Text Editor.</li> </ol>	
7.	November		4	Keyboard - Its Keys 2. Typing in Text Editor	Technology based	<ol> <li>Solve the crossword puzzle based on Keyboard.</li> <li>Learn to save a typed document for future usage.</li> </ol>	
8.	December		3	Keyboard - Its Keys	Technology based	1. Type a paragraph on the given topic.	
9.	January		4	Computer Devices	Research based creative learning	Collect and paste pictures/ information of any 5 computer devices.	
10.	February		3	Revision	Enquiry based	An oral/ written revision covering the term syllabus	


	GK SYLLABUS CLASS 2BOOK: GK MAGIC								
S.N O	DURATION	CHA PTER / TOPI C	NO. OF TEACHING PERIODS	SYLLABUS COVERED	SEMESTER 1 UNIT 1 PEDAGOGY (LEARNER CENTERD)	ART INTEGRATED/ OTHER ACTIVITIES			
1.	APRIL		4	PAGE 5: INSIDE MY BODY PAGE 7: FOODY TALES PAGE 8 : FRESH FRUITS PAGE 9: WHAT WILL THEY USE?	DISCUSSION BASED BRAINSTORMING PLAY WAY METHOD	PAGE 4: THIS IS ME CUT AND PASTE ANY FIVE BODY PARTS. MENTION THEIR NAMES ALSO.			
2.	MAY		4	PAGE 10 : CLOTH TO CLOTHES PAGE 11 : PRETTY PATTERNS PAGE 13 : SO MANY HOUSES PAGE 14 : THE HOME MAKERS	INTERACTION VALUE BASED ACTIVITY BASED TECHNOLOGY BASED	PAGE 6: AROUND THE CLOCK DRAW HANDS ON THE CLOCKS TO SHOW THE TIME WHEN YOU DO THINGS.			
3.	JULY		4	PAGE 15 : THEY ARE VALUABLE PAGE 16 : MEET MY FAMILY PAGE 17 : WE CARE ! PAGE 18 : FOLLOW	STORY TELLING STIMULATION ROLE PLAY MULTIMEDIA	LIFE SKILLS AND VALUE BASED ACTIVITY PAGE 12 : DO IT RIGHT !			

			THE RULES		
4.	AUGUST	4	PAGE 19 : INDOORS AND OUTDOORS PAGE 21 : BE A SPORT	INTERACTION QUIZ	WORD SEARCH PAGE 20 : IT'S A GOAL
5	SEPTEMBER	2	REVISION	DISCUSSION	REVISION
SEN	AESTER 1 EXAN	I FROM 12 <sup>TH</sup> TO 23 <sup>RD</sup>	SEPTEMBER		
6	OCTOBER	4	PAGE 22 : HOW WE TRAVEL PAGE 23 : AT THE PLATFORM PAGE 24 : TRAVEL SAFE PAGE 25 : COLOUR	DISCUSSION BASED VALUE BASED RESEARCH BASED CREATIVE EXPRESSION	PAPER FOLDING: MAKING A PAPI PAGE 26 : STORY TIME
7	NOVEMBER	4	ME RIGHT PAGE 27 : SPEAK RIGHT PAGE 28 : WHO AM I ? PAGE 29 : WHERE IS MY BABY ? PAGE 31 : PLANT FACT	ACTIVITY BASED MULTIMEDIA BASED VALUE BASED INTERACTION	VALUE BASED ACTIVITY PAGE 30 : CHAMLING AND JERRY
8	DECEMBER	4	PAGE 32 : SO MANY FLOWERS PAGE 34 : AIRY FACTS PAGE 36 : CLEAN AIR PAGE PAGE 37 : JAI HIND	DISCUSSION METHOD MULTIMEDIA DRILL AND PRACTICE ACTIVITY BASED	PAGE 33 : FROM SEED TO PLANT SEED GERMINATION ACTIVITY



9.	JANUARY	4	PAGE 38 : INDIA PUZZLE	DISCUSSION METHOD	PAGE 40 : CAN YOU SPOT IT ?			
				MULTIMEDIA				
			PAGE 39 : PROUD TO BE AN INDIAN					
			PAGE 41 : I SPY					
			PAGE 42 : THINK HARD !					
				PRACTICE WORKSHEET				
10.	FEBRUARY	2	REVISION		REVISION			
ANN	ANNUAL EXAMS FROM 20 <sup>TH</sup> FEBRUARY							

	VALUE EDUCATION SYLLABUS BOOK – RIGHT IS RIGHT								
S.N O	DURATION	CHAP TER/ TOPIC	NO. OF TEACHIN G PERIODS	SYLLABUS COVERED	PEDAGOGY (LEARNER CENTERD)	ART INTEGRATED/ OTHER ACTIVITIES			
					SEMESTER 1				
1.	APRIL 1 – APRIL 15		2	Lesson 1 Talking to God	Discussion Method	Show the different times you pray every day (Page 7).			
2.	APRIL 16 - APRIL 30		2	Lesson 2 Our Duties at Home	Explanatory Method	Draw/paste any 2 pictures of yourself helping your parents.			
3.	MAY 1- MAY 15		2	Lesson 3 Using God's Gifts	Discussion Method	Make a Thank You card (Page 11)			
4.	MAY 16- MAY 28		2	Lesson 4 Healthy Food Habits	Value Based Method	Colour the pictures of fruits (Page 15)			
5	JULY 1 - JULY 15		2	Lesson 5 Keeping Clean	Enquiry Method	Draw, name and colour two things to keep yourself clean.			
6.	JULY 16 - JULY 31		2	Lesson 6 Our Helpers	Discussion Method	Activity (Page 21)			
7.	AUGUST 1- AUGUST 15		2	Lesson 7 Sharing is Joy	Value Based Method	Name 5 things you share with your friends in school (Page 23)			
8.	AUGUST 16- AUGUST 31		2	Revision of Lessons - 1, 2, 3 and 4	Multimedia	Worksheets			



9.	SEPTEMBER 1- SEPTEMBER 15	2	Revision of Lessons - 5, 6 and 7	Multimedia	Worksheets
			HALF YEAR	LY EXAMINATION 12 <sup>TH</sup> - 23	RD SEPTEMBER
				SEMESTER 2	
10.	SEPTEMBER 16 – SEPTEMBER 30	2	Lesson 8 Our Teachers	Activity Based Method	Prepare a Teacher's Day Card (Page 27)
11.	OCTOBER 1- OCTOBER 15	2	Lesson 9 Being Active is Fun	Play Way Method	Colour the picture (Page 31)
12.	OCTOBER 16- OCTOBER 31	2	Lesson 10 Safety Saves	Explanatory Method	Make a First Aid Box.
13.	NOVEMBER 1- NOVEMBER 15	2	Lesson 11 Wisdom	Story Telling Method	Draw and colour a jungle scene.
14.	NOVEMBER 16- NOVEMBER 30	2	Lesson 12 Stranger - Danger	Story Telling Method	List any 2 ways to keep yourself safe from strangers.
15.	DECEMBER 1- DECEMBER 15	2	Lesson 13 My Motherland – India	Activity Based Method	Colour the National Flag (Page 45)
16.	DECEMBER 16- DECEMBER 31	2	Story – All Things Wise (Activity Based) Revision of Lessons – 8 and 9	Multimedia	Draw and colour a tree and write two uses of it.
17.	JANUARY 1- JANUARY 15	6	Story – The Company We Keep (Activity Based) Revision of Lessons – 10 and 11	Multimedia	Write two things you like about your best friend.
18.	JANUARY 16- JANUARY 31	11	Story – The Wolf and The Crane (Activity Based) Revision of Lessons – 12 and 13	Multimedia	How would you like to make your guests feel special? Make organiser and write 4 points.
19.	FEBRUARY 1- FEBRUARY 15	11	Revision	Discussion Method	Worksheets
			ANNUAL	EXAMINATION FROM 20 <sup>TH</sup>	FEBRUARY

y Card (Page 27)
- 21)
e 31)
le scene.
o yourself safe from strangers.
g (Page 45)
and write two uses of it.
ke about your best friend.
make your guests feel special? Make a graphic
pints.

#### ART SYLLABUS

S.NO	DURATION	CHAPT ER/TOP IC	NO.OFTE ACHING PERIODS		PEDAGOGY(LEARNER CENTERED)	ART INTEGRATED/OTHER ACTIVITY	
1	April		8	Drawings with Natural shapes/ Page no.3 and 4 in Creations	Observation based Creativity based	<ol> <li>Leaf printing Pasting: Use dry leaves of different shapes to make scenery.</li> <li>Observe different shapes of tree leaves and try to make in drawings file.</li> </ol>	
2	May		8	Spring art/ Page no.5&6 in Creations	Explanation based Observation based	<ul> <li>1.Draw different type of flowers to create spring scene and use ear bud for coloring.</li> <li>2.Discuss about the different type of flowers and write their name.</li> </ul>	
3	July		8	Fruits and Vegetables basket/ Page no 7 and 8in Creations	Discussion based Creativity based	<ul> <li>1.Kids will draw there favorite fruits and vegetables in the basket and then they will color all.</li> <li>2.discuss about the fruits and vegetables and write their name and benefits.</li> </ul>	
4	August		8	Rakhi Making and Independence day drawing/ Page no.10 and 11 in Creations	Observation based Creativity based	1.With the help of cut outs make nice rakhi and decorate it to make it attractive. 2.Make tricolor kite on drawing sheet and decorate it.	
5	September		8	Water world Teachers day activity/ Page no 13 and 14 in Creations	Explanation based Observation based	<ul><li>1.Use colorful clay</li><li>To make small fishes arrange it on sheet and color the background.</li><li>2.Make beautiful card for teachers and decorate it.</li></ul>	
6	October		8	Dusshera and Diwali activity/ Page no:17 and 19 in Creations	Project based Creativity based	<ul><li>1.With the help of colored sheets make decorative things.</li><li>2.Make one nice Diwali Scene and decorate it.</li></ul>	
7	November		8	Abstract art with different shapes/ Page no:21 and 23in Creations	Discussion based Creativity based	1.Use different shapes to make abstract Composition. and fill color nicely. 2,Discuss about different type of shapes and with the help of coloured paper make abstract with shapes.	
8	December		8	Christmas Composition and activity/ Page no:24 and 27 in Creations	Observation based : creativity based	y 1.Take one sheet draw Christmas Composition on it then colour it and decorate it 2.With the help of thick paper make 3D Christmas tree and decorate it	
9	January		8	Garden Scene/ Page no:31 and 34 in Creations.	Discussion based Observation based	<ul><li>1.Make nice Garden scene with different type of flowers with proper background.</li><li>2.Make paper flower with colourful paper and arrange it on sheet.</li></ul>	
10	February		8	Collage with waste material/ Page no:39 and 41in Creations	Observation based Creativity based	1.Use waste material like buttons, pencil etc to decorate art work. 2.Discuss about reuse, recycle and make poster on it.	

## **GAMES**

DURATION	TEACHING PERIODS	SYLLABUS COVERED	PEDAGOGY	PHYSICAL INTEGRATED ACTIVITY	ACTIVITY
April	6	Free movement exercises. Jogging on the spot, Jumping Warming- up Exercises. Introduction about sports and games, exercises Recreational activity		To warm-up the body 2mints Jogging, 2 mints jumping (on the spot). ExercisesArm ,Neck, shoulder, Waist, legs. dog on the pond, fire in the mountain etc.	Observe and practice every day physical exercises to keep your mind and body fit.
MAY	6	Free Hand exercises Attention and Stand at Ease. Basic races	Practical based Observation based	After 10 mins warm-up, hands up & down. Practice to control breathing inhale and exhale.	Demo about Free hand exercises and breathing. Inhale and exhale
July	8	Skipping Rope (Basic skills of skipping rope)	Demo based Practice based Observation based	Take skipping rope and adjust according to their height. Wear shoes and slowly try to skip the rope with the jump and arm action	Observe and practice in the beginning one by one arm action and how to skip the rope.
August	6	Shuttle-Run (50 yard), 60 mt race, skipping race etc.	Observation based Practical based	Take Two cones and put on the floor. distance should be according to your space. Stand one side of the cone.	Run in between the cones and touch each cone one by one (20-20 seconds. three sets) increase speed and strength.
September	6	Surya Namaskar (Yoga)	Explanation based Observation based. Practice based	Take yoga mat and till 12 counts take a proper position and each posture should hold 5 seconds. Minimum 5 sets should be done	Till the 12 position of Surya Namaskar learn how and when inhale and exhale the breath.
October	4	Catch and Throw with Smiley Ball	Concentration based	Take one Smiley ball and throw it towards the wall and catch it. Practice continuously till 20 mins.	With the help of wall or any one of the family member do this activity. increase accuracy and concentration power.
November	8	Fun Activity (Recreational activity)	Entertainment based Creativity based	Do any physical cum fun activity like Aerobics, dance ,hoopla with the music.	Do this activity to make their body mentally, physically, and spiritually fit. Relaxing their body.
Decembe r	8	YOGA (Miner Asanas)	Observation based practical and practice based. Flexibility Based	Take yoga Mat and practice Padma Asana, TadaAsana, VajraAsana, Pashchimothal asana with proper breathing	Demo of all the Assanas by the teacher and practice everyday all the assanas to make the body flexible and fit.

January	6	Meditation and practice	Practice based Observation	Practice breathing exerciseAnulom-	To keep their lungs fit
		of Breathing exercises	based	Vilom, kapalbhati. Try to practice only in	learn inhale and exhale
		Internal Sports Day	Evaluation based	the morning till20	
		Marching Competition		mints	
February		U		Use one small basketball for dribbling and	With the help of teach
		and small bat, Fun	based	one small bat and Smiley ball for with bat	dribbling with the Bask
		games, Recreational	Entertainment, and fun based	dribbling. Practice everyday 20 mins with	the small bat to increas
		activity		accuracy.	accuracy. Mind develo

fit and healthy practice and ale of breathing exercise.

cher by demo learn how to asket ball and Smiley ball with ease concentration and elopment exercise for brain.

## <u>हिंदी पाठ्यकर्म कक्षा – २</u>

## (सत्र 2022-23) <u>पाठ्य पुस्तक - पावनी</u>

क्रमांक 1	काल	पाठ / विषय	अवधि		पाठ्यक्रम पूर्ति	शिक्षार्थी केंद्रित शिक्षा शास्त्र	कला एकीकृत गतिविधि
1.	1- 15 April		9		सूरज निकला (कविता )	लयात्मक विधि	प्रकृति के चित्रों में रंग भरिए
2.	16- 30 April		10		एक थी तितली	कहानी विधि	रंग - बिरंगी तितली
3.	1-15 May		9		मणि का जन्मदिन	कहानी विधि	जन्मदिन के लिए सुन्दर कार्ड बनाएँ ।
					सयुंक्ताक्षर शब्द	नियत कार्य विधि	नए शब्द बनाएँ
4.	16- 28 May		9		वचन बदलो	खेल विधि	अपने शरीर के अंगों के नाम में वचन पहचानिए
					बहादुर बकरी (वाचन)	खेल विधि	चित्र कथा का अभिनय कीजिए
प्रथम सत्र परीक्षा							

5.	1-15 July	5	पीहू और दंतपरी	संवादात्मक विधि	दाँत का चित्र बनाकर उसे स्वस्थ रखने संबंधित उपाय लिखें
			सयुंक्ताक्षर शब्द	नियत कार्य विधि	नए शब्द बनाएँ
6.	16- 31 July	10	बादल (कविता)	गीतात्मक विधि	मोर का चित्र बनाकर रंग भरें
			बोलती गुफ़ा	कहानी विधि	जंगल का चित्र बनाकर रंग भरिए
7.	1-15 Aug	8	डॉल्फ़िन (वाचन)	प्रेरणात्मक विधि	यदि मैं डॉल्फ़िन होता /होती तो।
			लिंग बदलो	तार्किक विधि	स्त्रीलिंग शब्दों पर गोला लगाओ
8.	16- 30 Aug	11	वचन बदलो (प्रथम सत्र से)		

				समान अर्थ वाले शब्द +पुनरावृत्ति	चित्र विधि	चित्र देखकर उसके समान अर्थ वाले शब्द लिखिए
		अर्धव	त्रार्षिव	क परीक्षा		
9.	1-15 Sept	7		हरा घोड़ा	अभिनय विधि	नाटक का अभिनय करे
				उलटे अर्थ वाले शब्द	खेल विधि	वर्ग पहेली
10.	16- 30 Sept	5		नीम का पेड़	मुक्त अधिगम विधि	पेड़ से प्राप्त होने वाली चीज़ों की सूची चित्र सहित बनाएँ ।
11.	1 - 15 Oct	8		खट्टे अंगूर (कविता)	लयात्मक विधि	अँगूठे की छाप से अंगूर का गुच्छा बनाएँ ।
				अब्राहम लिंकन (वाचन)	ऐतिहासिक विधि	किन्हीं पाँच देशों के राष्ट्रीय ध्वज बनाकर उनके

r	1 1	<b>1</b> 1	1	1					
					नाम लिखें				
12.	16- 31 Oct	8	र की मात्रा	अनुकरण विधि	नए शब्द बनाएँ				
			शब्द	नियत कार्य विधि	नए शब्द बनाएँ				
13.	1-15 Nov	10	पाँच वाक्य	क्रियात्मक विधि	विषय पर वाक्य लिखो				
14.	16- 30 Nov	10	पुनरावृत्ति						
	द्वितीय संत्र परीक्षा								
15.	1-15 Dec	7	हंस किसका ?	ऐतिहासिक विधि	शब्द सीढ़ी				
16.	16- 30 Dec	10	मैं भी स्कूल जाऊँगी	प्रेरक प्रेरणा कथा विधि	कक्षा में				
17.	1-15 Jan	5	भारत कितना प्यारा है ( कविता )	गीतात्मक विधि	अपने देश को सुन्दर बनाने के उपाय लिखें				
			लिंग बदलो	खेल विधि	पुल्लिंग शब्द पर				

18.	16- 31 Jan		10		सच्चा बालक	प्रेरणात्मक विधि	गोला लगाएँ सिक्कों की छाप
					सात वाक्य	क्रियात्मक विधि	विषय पर वाक्य लिखो
19.	1-15 Feb				गिनती (1- 20)	सतत अनुकरण विधि	संख्या अनुसार चित्र बनाएँ
					सयुंक्ताक्षर शब्द्	नियत कार्य विधि	नए शब्द बनाएँ
					उलटे अर्थ वाले शब्द (द्वितीय सत्र से)		
वार्षिक परीक्षा							